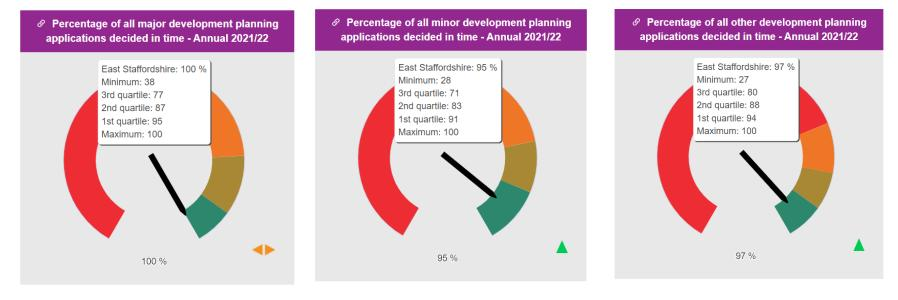
### 2021/22 (full year)



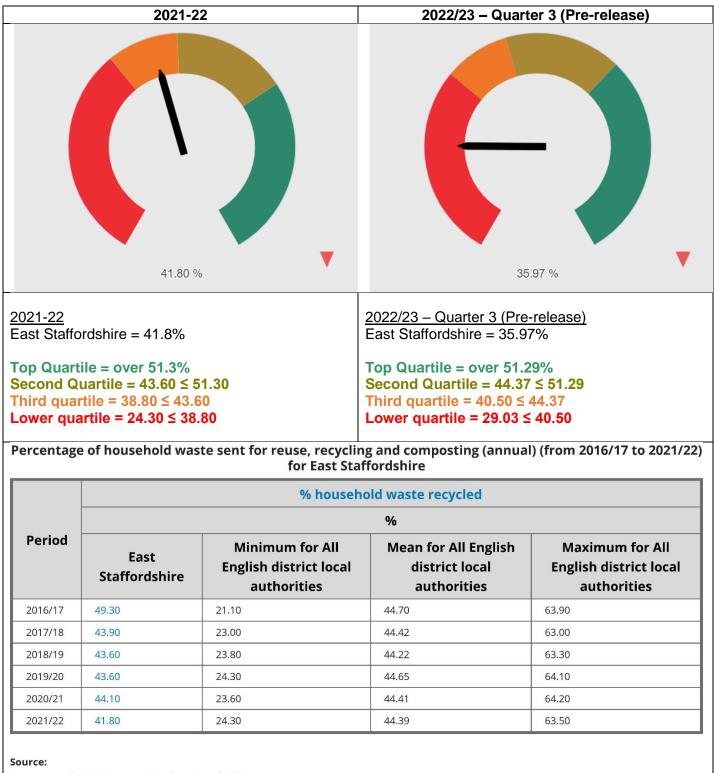
As at 2022/23 Q3



# Recycling Quartiles - latest benchmarking data

(Source: Home | LG Inform (local.gov.uk)

## Percentage of household waste sent for reuse, recycling and composting



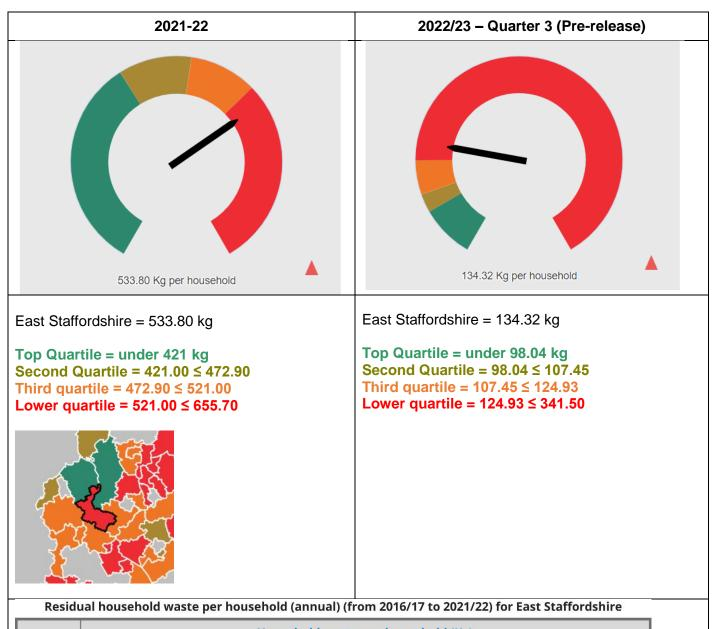
Department for Environment, Food and Rural Affairs Powered by LG Inform

# Percentage of household waste sent for reuse, recycling and composting (quarterly) (from 2021/22 Q2 to 2022/23 Q3 (Pre-release)) for East Staffordshire

Period	% household waste recycled (quarterly)						
	%						
	East Staffordshire	Minimum for All English district local authorities	Mean for All English district local authorities	Maximum for All English district local authorities			
2021/22 Q2	46.21	25.07	46.84	67.42			
2021/22 Q3	37.18	23.66	42.60	65.75			
2021/22 Q4	34.63	22.25	40.34	61.42			
2022/23 Q1 (Pre-release)	42.80	29.28	47.06	60.51			
2022/23 Q2 (Pre-release)	41.90	29.24	45.76	61.30			
2022/23 Q3 (Pre-release)	35.97	29.03	45.60	63.50			

Source:

Department for Environment, Food and Rural Affairs Powered by LG Inform



### Residual household waste per household (Kg)

	Household waste per household (Kg)					
		Кд ре	r household			
Period	East Staffordshire	Minimum for All English district local authorities	Mean for All English district local authorities	Maximum for All English district local authorities		
2016/17	476.70	295.20	465.17	651.10		
2017/18	512.60	258.60	457.01	621.50		
2018/19	506.40	256.40	451.43	616.30		
2019/20	515.60	251.70	448.69	631.80		
2020/21	522.50	269.40	484.02	678.20		
2021/22	533.80	269.20	468.77	655.70		

#### Source:

Department for Environment, Food and Rural Affairs Powered by LG Inform

Period	Household waste per household (Kg)(quarterly)					
	Kg per household					
	East Staffordshire	Minimum for All English district local authorities	Mean for All English district local authorities	Maximum for All English district local authorities		
2021/22 Q2	131.14	5.88	117.90	169.14		
2021/22 Q3	138.74	6.42	113.65	164.06		
2021/22 Q4	132.23	67.02	114.80	158.58		
022/23 Q1 Pre-release)	136.43	82.40	112.42	154.70		
2022/23 Q2 (Pre-release)	122.38	68.70	113.10	224.20		
2022/23 Q3 (Pre-release)	134.32	70.98	124.25	341.50		